





Order Types		Payment Parking Place		Bus Stand
24hr Clearway		Pedestrian Zones		Bus Stop
Car Club Parking Place		Permit Parking Area		Highways England Trunk Road
Disabled Badge Holders Parking		Permit Parking Place	*****	Keep Clear Entrance Marking (advisory)
Electric Vehicle Charging Place		Prohibition of Verge Parking	······	Pedestrian Crossing
Entrance Marking (Mandatory)		Residents Parking Place		Unrestricted Bay
——————————————————————————————————————		Restricted Parking Zone		Verge Prohibitions - Essex Act
—————— Loading Place		Restricted Parking Zone - No Loading		
—————— Motorcycle Parking Place	50	S50 (Point)		
No Loading		S50 (Region)		
H H No Loading At Any Time		Shared Use Parking Place		
No Stopping - Red Route		Taxi Rank		
No Stopping At Any Time - Red Route	••••	Urban Clearway		
	Non-Orde	r Types		
No Waiting At Any Time		Access Marking		
No Waiting For Heavy Goods Vehicles		Advisory Bay		
—————— Other Bay		Advisory Disabled Bay		

TL840 060

CONFIRMED



The South Essex Parking Partnership **Civic Centre Duke Street** Chelmsford CM1 1JE



**Essex County Council County Hall** Chelmsford **Essex** 

Sheet Revision Number:

**Sheet Active From:** 22/04/2024



#### SEE STATIC MAP SCHEDULE LEGEND FOR RESTRICTIONS DISPLAYED



@ A3

**Scale -** 1:1250

Title - South Essex Partnership -Street Waiting, Loading and Parking Plans

100

Metres

Produced from Ordnance Survey 1:1250 mapping with permission of the Controller of

Her Majesty's Stationary Office (c) Crown Copyright Licence No. 100019602
Unauthorised reproduction infringes Crown Copyright and may lead to prosecution or Civil Proceedings

This copy has been made by or with the authority of the Head of Legal Services of Essex County Council, pursuant of section 47 of the Copyright, Designs and Patents Act 1988 ('the Act'). Unless the Act provides a relevent exception to copyright, the copy must not be copied without the prior permission of the copyright owner.

TL845 057



The South Essex Parking Partnership **Civic Centre Duke Street** Chelmsford CM1 1JE



**Essex County Council County Hall** Chelmsford **Essex** 

Sheet Revision Number:

**Sheet Active From:** 22/04/2024



#### SEE STATIC MAP SCHEDULE LEGEND FOR RESTRICTIONS DISPLAYED



**Scale -** 1:1250



Metres

100

# Title - South Essex Partnership -Street Waiting, Loading and Parking Plans

Produced from Ordnance Survey 1:1250 mapping with permission of the Controller of Her Majesty's Stationary Office (c) Crown Copyright Licence No. 100019602
Unauthorised reproduction infringes Crown Copyright and may lead to prosecution or Civil Proceedings

This copy has been made by or with the authority of the Head of Legal Services of Essex County Council, pursuant of section 47 of the Copyright, Designs and Patents Act 1988 ('the Act'). Unless the Act provides a relevent exception to copyright, the copy must not be copied without the prior permission of the copyright owner.

TL845 060



The South Essex Parking Partnership **Civic Centre Duke Street** Chelmsford CM1 1JE



**Essex County Council County Hall** Chelmsford **Essex** 

Sheet Revision Number: 1

Sheet Active From: 22/04/2024



**Scale -** 1:1250

#### SEE STATIC MAP SCHEDULE LEGEND FOR RESTRICTIONS DISPLAYED



Metres 100

# Title - South Essex Partnership -Street Waiting, Loading and Parking Plans

Produced from Ordnance Survey 1:1250 mapping with permission of the Controller of Her Majesty's Stationary Office (c) Crown Copyright Licence No. 100019602
Unauthorised reproduction infringes Crown Copyright and may lead to prosecution or Civil Proceedings

@ A3

This copy has been made by or with the authority of the Head of Legal Services of Essex County Council, pursuant of section 47 of the Copyright, Designs and Patents Act 1988 ('the Act'). Unless the Act provides a relevent exception to copyright, the copy must not be copied without the prior permission of the copyright owner.

TL845 067



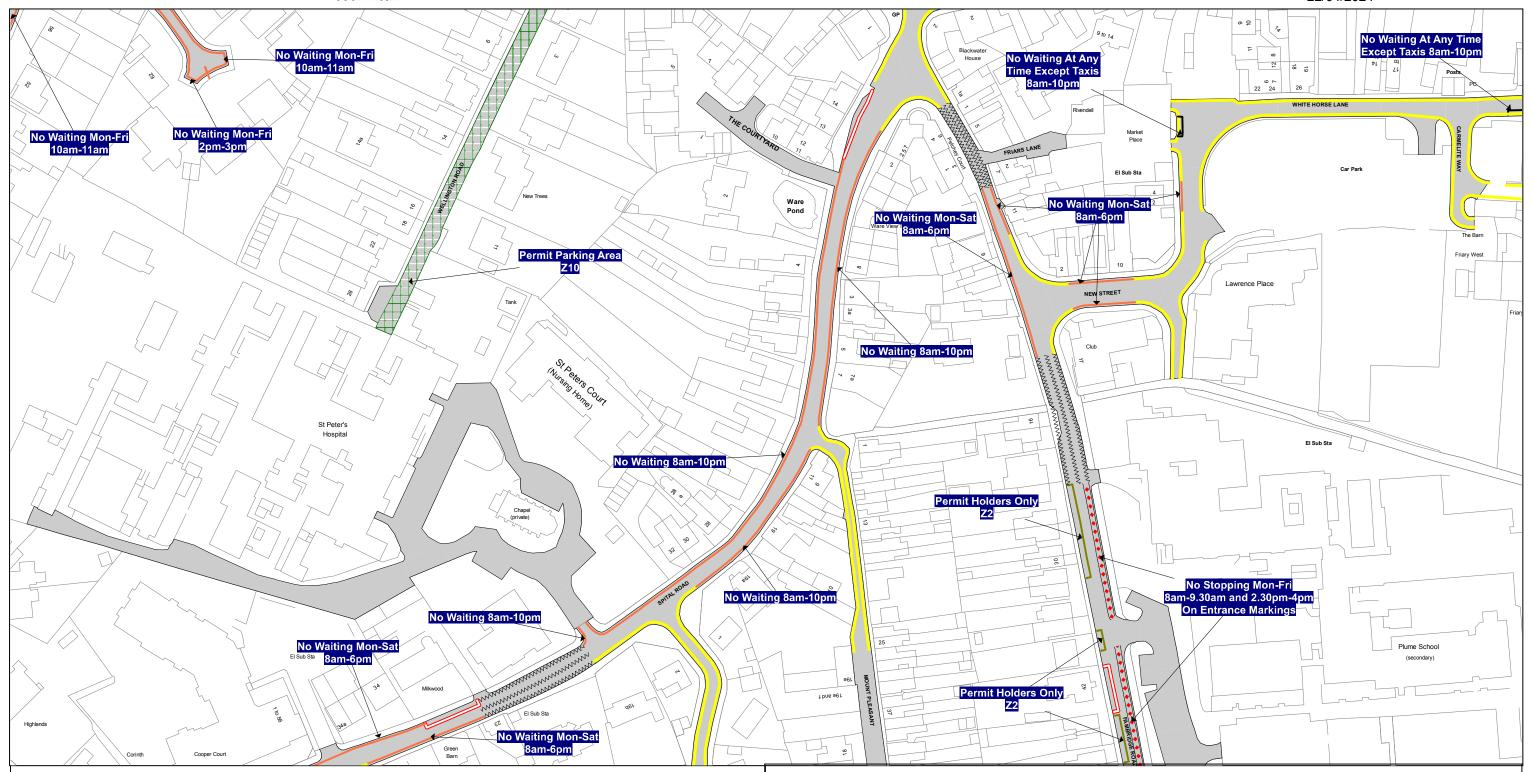
The South Essex Parking Partnership **Civic Centre Duke Street** Chelmsford CM1 1JE



**Essex County Council County Hall** Chelmsford **Essex** 

Sheet Revision Number: 4

Sheet Active From: 22/04/2024



#### SEE STATIC MAP SCHEDULE LEGEND FOR RESTRICTIONS DISPLAYED



Produced from Ordnance Survey 1:1250 mapping with permission of the Controller of Her Majesty's Stationary Office (c) Crown Copyright Licence No. 100019602 Unauthorised reproduction infringes Crown Copyright and may lead to prosecution or Civil Proceedings

@ A3

**Scale - 1:1250** 

This copy has been made by or with the authority of the Head of Legal Services of Essex County Council, pursuant of section 47 of the Copyright, Designs and Patents Act 1988 ('the Act'). Unless the Act provides a relevent exception to copyright, the copy must not be copied without the prior permission of the copyright owner.

Title - South Essex Partnership -Street Waiting, Loading and Parking Plans

Metres

100

TL850 057



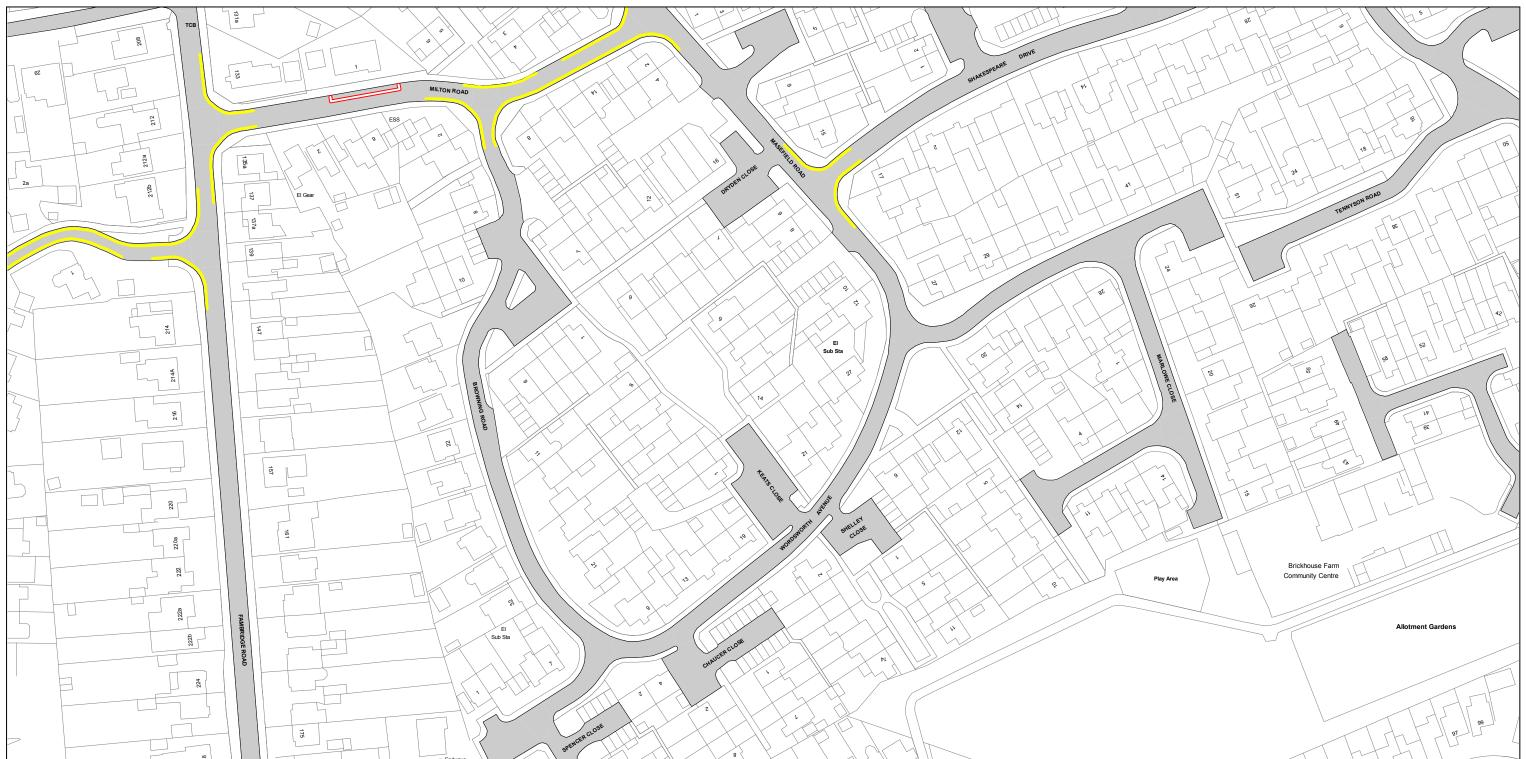
The South Essex Parking Partnership **Civic Centre Duke Street** Chelmsford CM1 1JE



**Essex County Council County Hall** Chelmsford **Essex** 

Sheet Revision Number: 2

Sheet Active From: 22/04/2024



#### SEE STATIC MAP SCHEDULE LEGEND FOR RESTRICTIONS DISPLAYED



**Scale -** 1:1250

@ A3

Metres

100

# Title - South Essex Partnership -Street Waiting, Loading and Parking Plans

Produced from Ordnance Survey 1:1250 mapping with permission of the Controller of Her Majesty's Stationary Office (c) Crown Copyright Licence No. 100019602
Unauthorised reproduction infringes Crown Copyright and may lead to prosecution or Civil Proceedings

This copy has been made by or with the authority of the Head of Legal Services of Essex County Council, pursuant of section 47 of the Copyright, Designs and Patents Act 1988 ('the Act'). Unless the Act provides a relevent exception to copyright, the copy must not be copied without the prior permission of the copyright owner.

TQ945 960



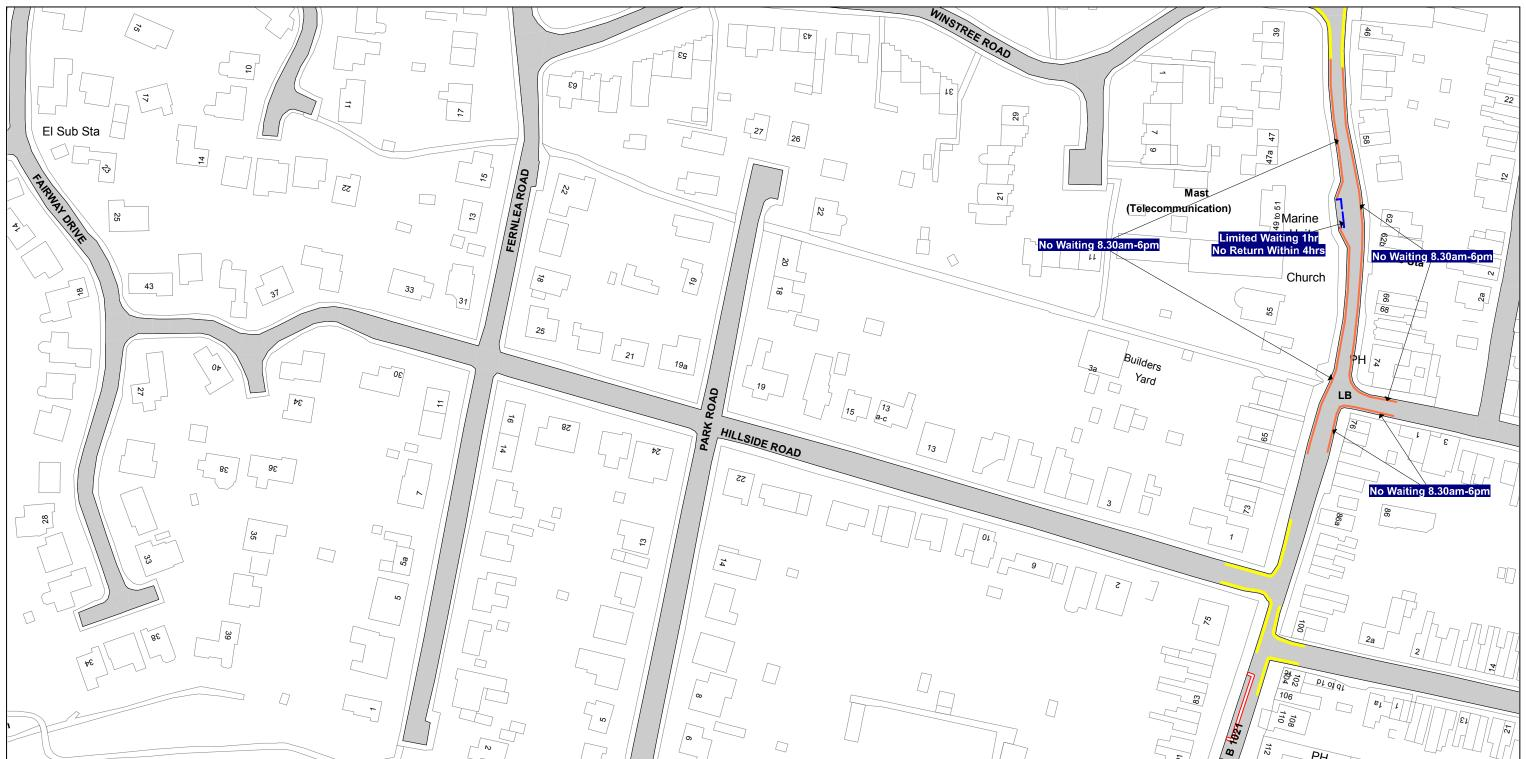
The South Essex Parking Partnership **Civic Centre Duke Street** Chelmsford CM1 1JE



**Essex County Council County Hall** Chelmsford **Essex** 

Sheet Revision Number:

Sheet Active From: 22/04/2024



Scale - 1:1250

#### SEE STATIC MAP SCHEDULE LEGEND FOR RESTRICTIONS DISPLAYED



Title - South Essex Partnership -Street Waiting, Loading and Parking Plans

Metres

100

Produced from Ordnance Survey 1:1250 mapping with permission of the Controller of Her Majesty's Stationary Office (c) Crown Copyright Licence No. 100019602
Unauthorised reproduction infringes Crown Copyright and may lead to prosecution or Civil Proceedings

@ A3

This copy has been made by or with the authority of the Head of Legal Services of Essex County Council, pursuant of section 47 of the Copyright, Designs and Patents Act 1988 ('the Act'). Unless the Act provides a relevent exception to copyright, the copy must not be copied without the prior permission of the copyright owner.

TQ950 957



The South Essex Parking Partnership Civic Centre Duke Street Chelmsford CM1 1JE



Essex County Council County Hall Chelmsford Essex

Sheet Revision Number:

Sheet Active From: 22/04/2024



#### SEE STATIC MAP SCHEDULE LEGEND FOR RESTRICTIONS DISPLAYED



CONFIRMED

## Title - South Essex Partnership -Street Waiting, Loading and Parking Plans

100

Produced from Ordnance Survey 1:1250 mapping with permission of the Controller of Her Majesty's Stationary Office (c) Crown Copyright Licence No. 100019602 Unauthorised reproduction infringes Crown Copyright and may lead to prosecution or Civil Proceedings

This copy has been made by or with the authority of the Head of Legal Services of Essex County Council, pursuant of section 47 of the Copyright, Designs and Patents Act 1988 ('the Act'). Unless the Act provides a relevent exception to copyright, the copy must not be copied without the prior permission of the copyright owner.

TQ950 960



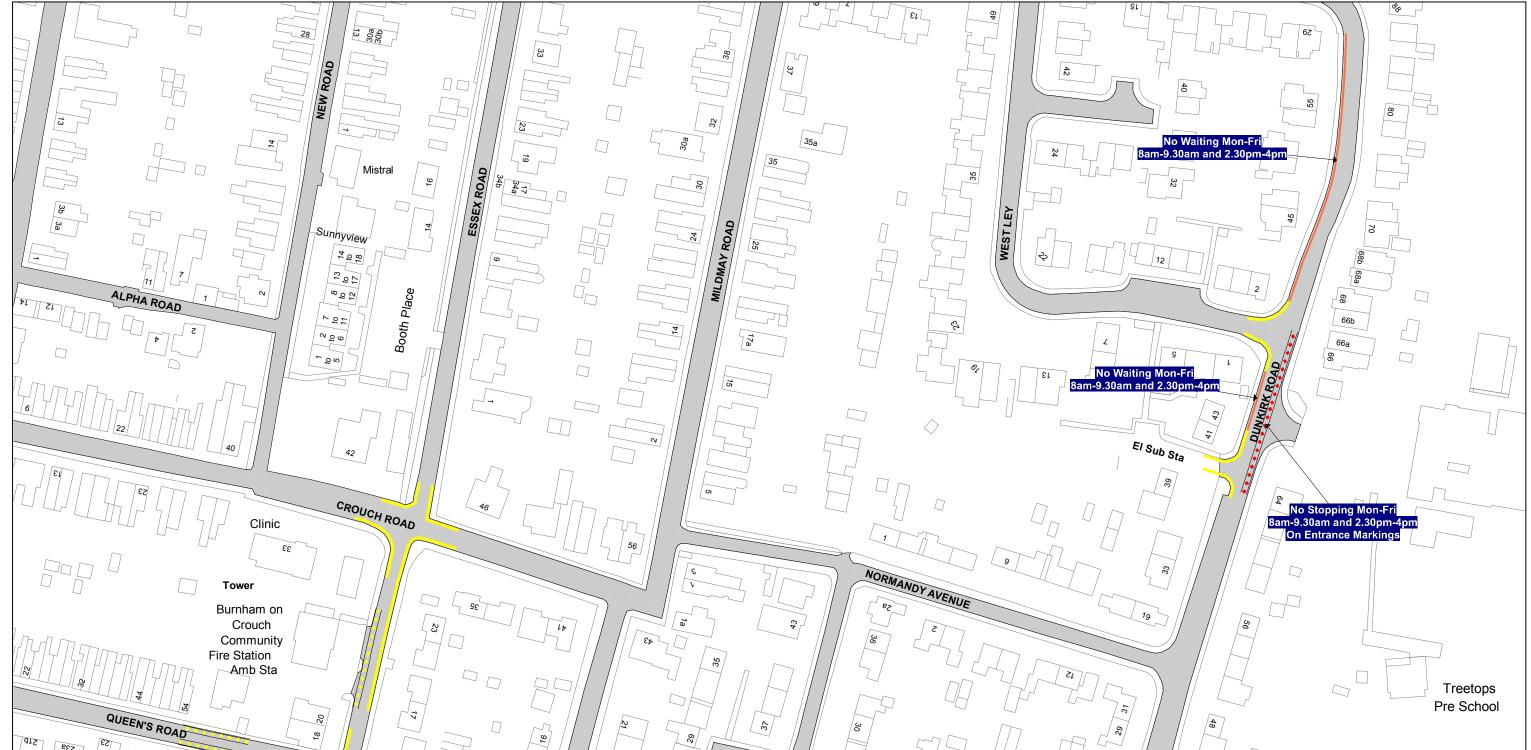
The South Essex Parking Partnership Civic Centre Duke Street Chelmsford CM1 1JE



Essex County Council County Hall Chelmsford Essex

Sheet Revision Number:

Sheet Active From: 22/04/2024



#### SEE STATIC MAP SCHEDULE LEGEND FOR RESTRICTIONS DISPLAYED



CONFIRMED

**Scale -** 1:1250 **@ A3 0** Metres

# Title - South Essex Partnership -Street Waiting, Loading and Parking Plans

100

Produced from Ordnance Survey 1:1250 mapping with permission of the Controller of Her Majesty's Stationary Office (c) Crown Copyright Licence No. 100019602 Unauthorised reproduction infringes Crown Copyright and may lead to prosecution or Civil Proceedings

This copy has been made by or with the authority of the Head of Legal Services of Essex County Council, pursuant of section 47 of the Copyright, Designs and Patents Act 1988 ('the Act'). Unless the Act provides a relevent exception to copyright, the copy must not be copied without the prior permission of the copyright owner.